#### IOC/BGR/ENV/DHDT/MoEF/2016-17 /01

To

The Chief Conservator of Forests
Ministry of Environment & Forests & Climate Change
Regional Office, North East Region

Law-U-SIB, Lumbatngen, Near M.T.C. Workshop,

**Shillong - 793021** 

Subject: Half yearly Report for the period of 1<sup>st</sup> April, 2016 to 30<sup>th</sup> September, 2016 for Diesel Hydro Treatment Plant

Dear Sir,

With reference to above, we are enclosing the Six Monthly Report for the period of 1<sup>st</sup> April, 2016 to 30<sup>th</sup> September, 2016 for your kind perusal. The reports are being sent as per EIA Rules'2006 on the "Environmental Clearances" issued by MoEF to Bongaigaon Refinery (BGR), for "Diesel Hydro Treatment Project".

Thanking you,

Yours faithfully,

(V.K. Kedia) Chief Manager (HSE)

#### Copy to:

- 1. Member Secretary, Pollution Control Board, Assam Bamunimaidam, Guwahati 781 021
- Zonal Officer, Central Pollution Control Board Eastern Zonal Office, 'TUM-SIR', Lower Motinagar, Near Fire Brigade H.Q., Shillong – 793014

Date: 28.12. 2016

## **Diesel Hydro-treatment Project,**

MoEF letter No. J.11011/78/2001-IA-II (I) dated 25/06/2002. Renewal of "Environment Clearance" by MoEF on 01.05.2006

## Six Monthly Status Report for the period: (1<sup>st</sup> April, 2016 to 30<sup>th</sup> September, 2016)

SI. No	Conditions	Status
1.	Specific & General conditions Compliance status of Diesel Hydrotreatment Project.	Annexure- A
2.	Six monthly Stack Monitoring/ Air Quality Data	Furnished in Appendix-A1
3.	Six monthly effluent discharged quantity, Quality	Furnished in Appendix-A2
4.	Tree Plantation Data	Furnished in Appendix-A3
5.	Additional Information	Furnished in Appendix-A4
6.	Quarterly Fugitive Emission Reports.	Furnished in Appendix-A5
7.	Report on Phytodiversity in IOCL- Bongaigaon Refinery Campus	Furnished in Appendix-A6
8.	Annual return of hazardous waste	Furnished in Appendix-A7(a)
9.	Authorization from PCBA under Hazardous Wast (Management, Handling and Transboundary Movement Rules 2008)	Furnished in Appendix-A7(b)
10.	Details of Waste water treatment and disposal system	Furnished in Appendix-A8
11.	Quarterly Noise Survey Reports.	Furnished in Appendix-A9
12.	Status of Rainwater Harvesting	Furnished in Appendix-A10
13.	Screen Shot of IOCL Website upload of report	Furnished in Appendix-A11
14.	Organogram of hse Department	Furnished in Appendix-A12
15.	Gazette Notification of BGR Quality Control laboratory (QC Lab) approval under	Furnished in Appendix-A13
16.	Employees Occupational Heath Check up Status	Furnished in Appendix-A14
17.	Flare system.	Furnished in Appendix-A15

## **ANNEXURE-A:**

Sr. No.	Specific Conditions	Compliance Status
i	The company must comply with conditions and safeguards stipulated by the Ministry while granting environmental clearance to the refinery expansion project expansion project vide Ministry's OM No. J-11011/24/90-IA II (I) dated 3 <sup>rd</sup> June 1991	All conditions of the clearance are complied and verified by statutory agencies time to time.  (Please Refer to compliance report of Refinery Expansion Project.)
ii	A comprehensive risk assessment study for the complex must be undertaken and report submitted to the Ministry before commissioning of the Diesel hydro-treatment project.	<ol> <li>Rapid Risk Analysis (RRA) was carried by M/s EIL, New Delhi. Final report was submitted by EIL in September'2006.</li> <li>RRA report is already submitted to your good office vide our letter No. BRPL/ENV/MS-MAX/06-07/03 dated 08.11.2006.</li> <li>HAZOP study for DHDT, Sulfur Block, HGU &amp; OSBL Utilities &amp; Offsites area completed &amp; report submitted by consultant,(EIL) &amp; HAZOP recommendations implemented.Further HAZOP tudy done in Feb. 2014 by M/S Asia Pacific Risk Management Services Pvt Ltd.</li> <li>Comprehensive Risk Assessment final report conducted by M/s Chilworth Technology Pvt. Ltd. was submitted on 11.10.2010.</li> <li>Fresh CRA was carried out by M/S CGC Converse Technologies and final report is received in June 2016.</li> </ol>
iii	The company must formulate and firm up a scheme/action plan for handling the oily sludge which is presently being disposed off into the oil sludge lagoon. The firmed up plan must be submitted to the Ministry within one year.	M/s Balmer Lawrie & Co. Limited was awarded the contract of mechanized processing of oily sludge.To establish confined bio remediation study is being done in association of IOCL R&D.
iv	The project proponent shall also comply with all the environmental protection measures to mitigate the risks including the following:	Taken care of all the environmental protection measures and safeguards recommended in the EMP and risk analysis report and also revised CPCB guidelines etc. in design stage itself.
V	<ul> <li>a. Provision of double mechanical seal for the pumps handling H2S to reduce the frequency of failure</li> <li>b. Provision of adequate no. of H<sub>2</sub>S detector (s) in appropriate locations of the plant for early detection of the leak so that the release duration and hence the hazardous consequence is reduced.</li> <li>c. Provision of emergency stop button for rich</li> </ul>	Taken care of in design stage & available in process data sheets of respective pumps in BDEPs.  Following no. of $H_2S$ detectors along with $HC/H_2$ detectors provided in various process units under DHDT project.  DHDT: ( $HC = 7$ , $H_2S = 5$ , $H_2 = 3$ ) $HGU: (HC = 10$ , $CO = 4$ , $H_2 = 4$ )  ARU: ( $H_2S = 6$ & $HC = 1$ )  SWSU: ( $H_2S = 5$ & $HC = 1$ ) SRU: ( $H_2S = 12$ , $HC = 3$ & $H_2 = 2$ )  Taken care of in design stage & indicated in respective
	amine group in the control room to stop the pump.	P&IDs.

Sr. No.	Specific Conditions	Compliance Status
vi	Government of Assam (Dept. of Forest and Wildlife), must prepare a contingency plan to mitigate the adverse impact of the increased human activities on the wildlife habitat around the refinery, mainly w.r.t. Golden Langur. Funds for implementing mitigation strategies should be provided by the company. The refinery should also arrange to provide free gas to the villagers residing within Kakijana reserved forests as well as residents of Hapachara, Garegaon, Gorapara, Rabhapura and Chitkagaon, so that felling of trees for fuel wood is reduced .A comprehensive Action Taken Repot should be submitted within one year.	BGR requested to MoEF for exemption of these conditions vide letter no. ENV/STAT/01/01 dated 31.07.2002.

Sr. No.	General Conditions	Compliance Status		
i	The project authority must adhere to the stipulations made by Assam State Pollution Control Board and State Government.	Stipulations made in the environmental clearance of the project are being addressed during detailed engineering also. The same has been addressed in the Basic Engineering Design Package, wherever applicable.		
ii	No expansion or modification of the plant should be carried out without prior approval of this Ministry.	Noted		
iii	Handling, manufacturing, storage and transportation of hazardous chemicals should be carried out in accordance with the Manufacturing, storage and transportation of hazardous chemicals Rules, 1989, as amended in 1991. Permission from State and Central nodal agencies in this regard must be obtained.	Complied Authorization under Hazardous Waste (Management, Handling & Transboundary Movement Rules 2008) obtained from PCBA and valid upto 28 <sup>th</sup> February 2019.Annual Hazordous waste return is attached as appendix-7(a) Authorisation attached as Appendix –A7 (b)		
iv	Hazardous wastes, if any, must be handled and disposed as per Hazardous waste (Management and handling) Rules, 2000. Authorization from State Pollution Control Board in this regard must be obtained.	Complied. Authorization from PCBA for Hazardous Waste ( Management , Handling and Transboundary Movement Rules 2008) is attached as Appendix – A7 (b)		
v	Adequate provisions for infrastructure facilities such as water supply, fuel, sanitation etc. should be ensured for construction workers during the construction phase so as to avoid felling of trees and pollution of water and the surrounding.	Infrastructure facilities like water supply, food canteen, sanitation are being provided to construction workers		
vi	The overall noise levels in and around the plant area should be kept well within the standards (85 dBA) by providing noise control measures including acoustic hoods, silencers, enclosures	<ul><li>(a) Taken care of in design stage and mentioned in process data sheets for various equipments wherever applicable in BDEPs.</li><li>(b) All precautionary measures are taken at the</li></ul>		
	etc, on all sources of noise generation. The ambient noise levels should conform to the standards prescribed under EPA Rules, 1989 viz. 75 dBA (day time) and 70 dBA (night time).	construction site to control the noise level & present activities do not generate noise of high db. However quarterly noise survey is regularly conducted.		
		(c) Taken care during implementation of the project. Quarterly Noise Survey is being carried out regularly. Quarterly Reports for the period of 1 <sup>19</sup> April 2016 to 30 <sup>th</sup> September,2016 are attached as Appendix A9.		

Sr.No.	General Conditions	Compliance Status
vii	Occupational health Surveillance of the workers should be done on a regular basis and records maintained.	Complied. Attached as Appendix A14
viii	A separate environmental management cell with full fledged laboratory facilities to carry out	BGR is having a separate environmental management cell of HSE department.
	various management and monitoring functions should be set up under the control of Senior Executive.	Organogram of HSE Department is attached as APPENDIX-A12.
		Environment Laboratory of BGR is <b>CPCB</b> recognized and <b>NABL</b> accredited Quality Control laboratory (QC Lab) as approved under Section 12 & 13 of Environment (Protection) Act 1986 and notified in the Govt. of India Gazette no. 272 dated July 4, 2016 vide notification number Legal 42(3)/ 87 dated 7th March 2016. <b>(Copy attached as Appendix-A13)</b>
ix	The funds earmarked for the environmental protection measures should be reported to this Ministry and SPCB.	Noted.
	Six monthly status report on the project vis-a-vis	Complied
X	Implementation of environmental measures should be submitted to this Ministry (Regional Office, Shillong/ CPCB/ SPCB).	Last six monthly compliance report along with soft copy was submitted vide IOC/ BGR/ENV/ DHDT/ MOEF/2015-16/1 dated 21.06.2016.
		The six monthly compliance report was also displayed on the Website of the Company.
		Screen shot attached as Appendix A11
xi	The project proponent should advertise in at least two local newspapers widely circulated in the region around the project, one of which shall be in the vernacular language of the locality concerned informing that the project has been accorded environmental clearance by the Ministry and copies of the clearance letter are available with State Pollution Control Board/Committee and may also be seen at Website of the Ministry and Forests at <a href="http://envfor.nic.in">http://envfor.nic.in</a> The advertisement should be made within 7 days from the date of issue of the clearance letter and a copy of the same should forwarded to Ministry's Regional Office at Shillong.	Complied.
xii	The Project Authorities should inform the Regional Office as well as the Ministry the date of financial closer and final approval of the project by the concerned authorities and the date of land development work.	Board of Directors of the Company has approved revised cost estimate of <b>Rs.1701.52</b> Crore. Last capitalization date is 06.06.2015. The initial capitalization date is 13.08.2011 (Original approved cost is Rs. 1431.91 crore) for this project on 28th May, 2008.
		Financial closure of DHDT Project is not complete because of some pending issues of GTG package, which is part of DHDT Project, financial closure of DHDT Project is not yet complet

Sr. No	CONDITIONS (As given in concurrence to changes in Env. Clearance dated May 1, 2006)					
i	The total SO <sub>2</sub> emission level from the unit after the proposed up gradation shall not exceed 40 kg/MT of the feed.	Taken care in design stage itself.				
ii	The company shall comply with the revised standards of $NO_X$ emission.					
iii	The total effluent generation shall not exceed 7.9 m <sup>3</sup> /hr The fresh water consumption shall not exceed 275 m <sup>3</sup> /hr.					
iv	No further modernization of project shall be carried out without prior permission of this Ministry.	Noted. IOCL – Bongaigaon Refinery has applied for Env. Clearance for expansion of DHDT to conform BS- VI standard of fuel.				
V	The company shall comply with the conditions stipulated in the clearance order of even no. dated 25 <sup>th</sup> June, 2002.	Noted				
	The company shall carry out a comprehensive risk	M/s. Chilworth Technology Pvt. Ltd., New Delhi submitted Final report of Comprehensive Risk Assessment (CRA) on 11.10.2010.				
vi	assessment study and a copy submitted to the Ministry before commissioning of the Diesel Hydro Treatment Project.	Fresh CRA study has also been conducted thru' outsourced M/s. CGC Techno Lab Pvt. Ltd, Hyderabad. Final Report received in June, 2016.				

#### **Status of Diesel Hydro-Treatment Project**

(1st April, 2016 to 30th September, 2016)

Environmental Clearance for Diesel Hydro-treatment Project, MoEF's Letter No. J.1101/78/2001- IA- II (I) dated 25/06/2002

#### Status:

Following are some of the important mile stones towards implementing of the project:

#### 1. Renewal of "Environment Clearance" from the Ministry of Environment & Forests:

The Ministry of Environment & Forests had conveyed its 'No Objection' to the proposed revised Diesel up gradation project at Indian Oil - Bongaigaon Refinery vide their letter No.J-II0II/78 /2001- IA 11(1) dated 01.05.2006.

#### 2. Renewal of "NOC" from State Pollution Control Board:

Pollution Control Board of Assam had renewed the NOC vide their letter No.WB/Z-II/T-1 345/2000-2001/138 Dated Guwahati, the 8th May, 2006

#### 3. Board approval for Project:

Board of Directors of IOCL has approved revised cost estimate of **Rs.1701.52** Crore (original approved cost is Rs. 1431.91 crore) for this project.

#### 4. Fresh REIA & RRA Study:

REIA & RRA study for the project was carried out by M/s EIL, New Delhi. Final report was submitted in September, 2006.

Further, HAZOP study for DHDT unit (13.12.06 to 22.12.06), Sulfur Block (15.01.07 to 24.01.07), HGU (08.10.07 to 12.10.07) and OSBL Utilities & Off sites (16.10.07 to 17.10.07) completed and reports submitted by EIL on 04.01.07, 17.02.07, 27.10.07 & 31.10.07 respectively.

Fresh HAZOP study completed by Asia Pacific Risk Management Services Pvt Ltd in February 2014.

Further, Fresh EIA & RRA for New Projects conducted in 2015-16 by M/s ABC Techno Lab Pvt. Ltd, Chennai.

#### 5. Commissioning of various units under DHDT project:

- (a) All the utilities & off sites viz. LP steam, MP steam, VHP steam, Service Water, DM water, Drinking water, Nitrogen, Process Air, Inst. Air, CK, Slop, GO, FG lines commissioned
- (b) H<sub>2</sub> unloading & Storage facility along with H<sub>2</sub> unloading Compressor commissioned
- (c) All the Seven Feed tanks commissioned
- (d) Nitrogen Plant & Flare System commissioned
- (e) Hydrogen Generation Unit (HGU) commissioned in March, 2011
- (f) Diesel Hydro Treatment (DHDT) Unit has been commissioned in August, 2011.
- (g) Amine Absorption Unit & Sour Water Stripping Unit commissioned
- (h) Sulfur Recovery Unit (SRU) commissioned in December, 2012.
- (i) Gas Turbine Generator (GTG) with Heat Recovery Steam Generator (HRSG) commissioned in May, 2013.
- (j) Applied for Env. Clearance for capacity enhancement of DHDT along with other projects.

## A. SO<sub>2</sub> Emission (mg/Nm<sup>3</sup>):

Ctooles	Emission Ctd	Observed value			
Stacks	Emission Std.	Min	Avg.	Max	
CDU-I		6	231	954	
CDU-II		10	247	487	
DCU-I		4	200	857	
DCU-II	700	3	203	498	
СРР	<b>~</b> ∥	14	300	686	
Reformer		2	15	107	
HO-1	<u> </u>	3	19	57	
Isomerisation	For F	1	14	35	
DHDT		8	90	449	
HGU	-	1	17	309	
SRU		2	200	449	
GTG		34	38	47	

### B. $NO_X$ Emission (mg/Nm<sup>3</sup>):

Stacks	Emission Ctd	Observed value			
	Emission Std.	Min	Avg.	Max	
CDU-I		7	183	448	
CDU-II	Ι Γ	7	157	449	
DCU-I		10	56	127	
DCU-II		20	121	326	
СРР	= 450	18	47	123	
Reformer		11	54	73	
HO-1	0. 0.	3	70	144	
Isomerisation		8	46	68	
DHDT	For	1	18	164	
HGU	Ι Γ	1	47	188	
SRU			No Analysei	•	
GTG		13	35	313	

## C. PM Emission (mg/Nm³)

Stacks	Emission Std.	Observed value			
	Emission Sta.	Min	Avg.	Max	
CDU-I		39.0	39.7	40.0	
CDU-II		20.0	22.3	26.0	
DCU-I		15.0	17.0	18.0	
DCU-II	8 o	25.0	27.3	29.0	
СРР	7 7	20.0	21.5	23.0	
Reformer	" .	4.0	7.0	9.0	
HO-1/2	<u>E</u> E	BDL	BDL	BDL	
Isomerisation	For	10.0	10.7	12.0	
DHDT		22.0	23.3	24.0	
HGU		5.0	5.0	5.0	
SRU		13.0	13.7	14.0	

## STACK MONITORING DATA (1st April 2016 to 30th September 2016)

## D. CO Emission (mg/Nm³)

	Emission Std.	Observed value			
Stacks		Min	Avg.	Max	
CDU-I		22.0	23.7	25.0	
CDU-II		24.0	25.7	29.0	
DCU-I		26.0	27.7	29.0	
DCU-II		20.0	24.3	28.0	
СРР	200	12.3	19.1	23.0	
Reformer		6.0	7.3	10.0	
HO-1/2	F 0. F 1.	4.0	5.3	7.0	
ISOMERISATION		3.0	5.3	7.0	
DHDT		5.0	7.0	9.0	
HGU		8.9	11.6	13.0	
SRU		9.0	11.0	14.0	

## E. Ni + V Emission (mg/Nm³):

	Emission	Observed value			
Stacks	Std.	Min	Avg.	Max	
CDU-I		BDL	BDL	BDL	
CDU-II		BDL	BDL	BDL	
DCU-I		BDL	BDL	BDL	
DCU-II	= 2	BDL	BDL	BDL	
СРР		BDL	BDL	BDL	
Reformer	For F.O.	BDL	BDL	BDL	
HO-1/2	For	BDL	BDL	BDL	
ISOMERISATION		BDL	BDL	BDL	
DHDT		BDL	BDL	BDL	
HGU		BDL	BDL	BDL	
SRU		BDL	BDL	BDL	

## AMBIENT AIR QUALITY AROUND BGR COMPLEX (Average of monthly sample Schedule – VII) (1<sup>st</sup>April 2016 to 30<sup>th</sup> September 2016)

	Station	Continuous Monitoring Station	Near Tube Well No.14	Near LPG Bottling plant	Rural Health Centre	Bartala Rail Gate	Near TW No.7 in Township
1	SO <sub>2</sub> (Std. 50/80 μg/m	1 <sup>3</sup> )					
	Min	3.3	BDL	BDL	BDL	BDL	BDL
	Average	12.2	BDL	BDL	BDL	BDL	BDL
	Max	73.6	BDL	BDL	BDL	BDL	BDL
	No. of observation	Continuous	47	47	47	47	47
2	NO <sub>2</sub> (Std. 40/80 μg/m	1 <sup>3</sup> )					
	Min	4.1	16.0	16.0	16.0	17.0	16.0
	Average	22.2	18.2	18.1	18.1	19.0	18.4
	Max	73.3	20.0	20.0	20.0	29.0	20.0
	No. of observation	Continuous	47	47	47	47	47
3	PM-10 (Std. 60/100 μ	ıg/m³)					
	Min	6.6	40.0	40.0	42.0	48.0	44.0
	Average	33.9	51.2	49.0	48.9	54.2	50.8
	Max	96.9	72.0	70.0	68.0	74.0	72.0
	No. of observation	Continuous	47	47	47	47	47
4	PM-2.5 (Std. 40/60 μς	g/m³)					
	Min	0.1	20.0	20.0	24.0	26.0	24.0
	Average	3.7	27.0	27.4	27.7	31.3	30.3
	Max	32.5	42.0	42.0	42.0	48.0	46.0
	No. of observation	Continuous	47	47	47	47	47
5	Ammonia (Std. 100/4	400 μg/m³)					
	Min	2.5	BDL	BDL	BDL	BDL	BDL
	Average	4.5	BDL	BDL	BDL	BDL	BDL
	Max	25.3	BDL	BDL	BDL	BDL	BDL
	No. of observation	Continuous	47	47	47	47	47
6	Pb (Std. 0.5/1.0 μg/m	1 <sup>3</sup> )					
	Min		BDL	BDL	BDL	BDL	BDL
	Average		BDL	BDL	BDL	BDL	BDL
	Max		BDL	BDL	BDL	BDL	BDL
	No. of observation		47	47	47	47	47

7	Arsenic (As) (Std. 6 ng/m3)							
	Min		BDL	BDL	BDL	BDL	BDL	
	Average		BDL	BDL	BDL	BDL	BDL	
	Max		BDL	BDL	BDL	BDL	BDL	
	No. of observation		47	47	47	47	47	
8	Ni (Std. 20 ng/m3)							
	Min		BDL	BDL	BDL	BDL	BDL	
	Average		BDL	BDL	BDL	BDL	BDL	
	Max		BDL	BDL	BDL	BDL	BDL	
	No. of observation		47	47	47	47	47	
9	CO (Std. 2/4 mg/m3							
	Min	0.01	0.28 (Tube well 3 T/S) 0.27 (Tube we				well 7)	
	Average	0.34	0.31 (Tube \	0.31 (Tube well 3 T/S)		0.30 (Tube well 7)		
	Max	2.02	0.40 (Tube well 3 T/S)			0.41 (Tube well 7)		
	No. of observation	Continuous	126			126		
10	Ozone (Std.100/180 μ	ug/m³ for 8 hrs/	1 hr)					
	Min	5.2	BDL	BDL	BDL	BDL	BDL	
	Average	8.6	BDL	BDL	BDL	BDL	BDL	
	Max	16.5	BDL	BDL	BDL	BDL	BDL	
	No. of observation	Continuous	47	47	47	47	47	
11	Benzene (Std. 5 µg/r	m³)						
	Min	0.01	BDL	0.5	BDL	0.7	BDL	
	Average	0.01	BDL	0.5	BDL	1.3	BDL	
	Max	0.02	BDL	0.6	BDL	2.5	BDL	
	No. of observation	Continuous	47	47	47	47	47	
12	Benzo (a) Pyrene (St	d. 1 ng/m³)						
	Min		BDL	BDL	BDL	BDL	BDL	
	Average		BDL	BDL	BDL	BDL	BDL	
	Max		BDL	BDL	BDL	BDL	BDL	
	No. of observation		47	47	47	47	47	

	Average of Six Stations											
Paramete r	SO <sub>2</sub>	NO <sub>2</sub>	PM- 10	PM- 2.5	NH <sub>3</sub>	Pb	As	Ni	Benzo (a) Pyrene	со	C <sub>6</sub> H <sub>6</sub>	O <sub>3</sub>
Unit	Unit µg/m³ ng/m³			mg/m³	μg/ι	m³						
NAAQ Std. 2009	50/ 80	40/ 80	60/ 100	40/ 60	100/ 400	0.5/ 1.0	Max 6	Max 20	Max 1	2/4	Max 5	100/ 180
Min	3.3	4.1	6.6	0.06	2.5	BDL	BDL	BDL	BDL	0.01	0.01	5.2
Average	12.2	19.0	48.0	24.6	4.5	BDL	BDL	BDL	BDL	0.3	0.6	8.6
Max	73.6	73.3	96.9	48.0	25.3	BDL	BDL	BDL	BDL	2.0	2.5	16.5

## Appendix-A2

## Effluent Discharged (Figure in M³/Hr)

(1<sup>st</sup> April, 2016 to 30<sup>th</sup> September, 2016)

Α	Industrial Effluent M³/Hr	173.81
В	Domestic Effluent from BGR Township M³/Hr	52.91
С	Total Effluent Treated (A + B) M³/Hr	226.72
D	Treated Effluent Reused M³/Hr	220.9
Е	Effluent Discharged M³/Hr	5.9
F	M <sup>3</sup> of Effluent discharged for 1000 tons of Crude processed	20.84

## 1. Treated Effluent Quality

(1<sup>st</sup>April 2016 to 30<sup>th</sup> September 2016)

SI. No	Parameter	MINAS,2008	Min	Avg.	Max
1	p <sup>H</sup> value	6.0 - 8.5	6.5	7.2	8.5
2	Oil and Grease, mg/l	5.0	1.6	2.0	2.6
3	Bio-Chemical Oxygen Demand (3 Day at 27°C), mg/l	15.0	3.6	8.8	15.0
4	Chemical Oxygen Demand (COD), mg/l	125.0	48.0	71.5	115.0
5	Suspended solids, mg/l	20.0	6.0	10.6	12.2
6	Phenolic compounds (as C6H5OH), mg/l	0.35	0.030	0.037	0.040
7	Sulphide (as S), mg/l	0.50	0.04	0.34	0.50
8	CN mg/l	0.20	BDL	BDL	BDL
9	Ammonia as N, mg/l	15.0	0.78	0.82	0.90
10	TKN, mg/l	40.0	1.00	1.10	1.20
11	P, mg/l	3.0	0.60	0.80	1.00
12	Cr (Hexavalent), mg/l	0.10		BDL	
13	Cr (Total), mg/l	2.0		BDL	
14	Pb, mg/l	0.10		BDL	
15	Hg, mg/l	0.01		BDL	
16	Zn, mg/l	5.0		BDL	
17	Ni, mg/l	1.0		BDL	
18	Cu, mg/l	1.0		BDL	
19	V, mg/l	0.20		BDL	
20	Benzene, mg/l	0.10		BDL	
21	Benzo (a) pyrene, mg/l	0.20	_	BDL	

## **EFFLUENT QUALITY**

## 2. Final Outlet (From the Complex) Effluent Quality

(1st April 2016 to 30th September 2016)

SI. No.	Parameter	MINAS	Min	Avg.	Max
1	p <sup>H</sup> value	6.0 - 8.5	6.5	7.3	8.5
2	Oil and Grease, mg/l	5.0	1.6	2.0	2.8
3	Bio-Chemical Oxygen Demand (3 Days at 27° C), mg/l	15.0	4.0	9.1	16.0
4	Chemical Oxygen Demand (COD), mg/l	125.0	42.0	72.3	118.0
5	Suspended Solids, mg/l	20.0	8.0	10.6	13.2
6	Phenolic compounds (as C <sub>6</sub> H <sub>5</sub> OH), mg/l	0.35	0.020	0.039	0.40
7	Sulphide (as S), mg/l	0.50	0.080	0.345	0.48
8	CN, mg/l	0.20	BDL	BDL	BDL
9	Ammonia as N , mg/l	15.0		0.85	
10	TKN, mg/l	40.0		1.12	
11	P, mg/l	3.0		0.78	
12	Cr (Hexavalent), mg/l	0.10		BDL	
13	Cr (Total), mg/l	2.0		BDL	
14	Pb, mg/l	0.10		BDL	
15	Hg, mg/l	0.01		BDL	
16	Zn, mg/l	5.0		BDL	
17	Ni, mg/l	1.0		BDL	
18	Cu, mg/l	1.0		BDL	
19	V, mg/l	0.20		BDL	
20	Benzene, mg/l	0.10		BDL	
21	Benzo (a) pyrene, mg/l	0.20		BDL	

#### Appendix - A3

## Tree Plantation (1<sup>st</sup> April, 2016 to 31<sup>st</sup> September, 2016)

The entire area inside BGR covers with Greenery through massive plantation activities. Through massive plantation work and by giving protection to natural forest growth in side BGR premises, the entire area has become green. The entire plant area where processing plant facilities do not exist has a green cover. This helps in reduction of noise and air pollution level in one hand while on the other hand provides protection to ecological features of the area. The refinery has an excellent quality environment around its complex. Natural greenery can be seen all around the complex and in all seasons of the year.

Tree Census was done by Divisional Forest Office, Chirang. As per census, 84545 numbers of plants which include trees including shrubs, ocular estimated 33000 numbers bamboos in 1150 no. bamboo culms and also trees planted by BGR during 2003 to 2012.

During, 1<sup>st</sup> April, 2016 to 31<sup>st</sup> September, 2016 BGR has planted 1061 no. of trees.

#### Appendix - A 4

## Additional Information (1<sup>st</sup> April, 2016 to 30<sup>th</sup> September, 2016)

Effluent reused during the period was around **97.41%** of the total effluent treated which includes plant effluent as well as BGR Township sewer.

Under the Leak Detection and Repair programme (LDAR), BGR is conducting quarterly Fugitive Emission Survey. During the period from 1<sup>st</sup> April, 2016 to 30<sup>th</sup> September, 2016, 23102 potential leaky points checked and 166 Leaky points detected and rectified. By following LDAR programme in true spirit, the company could not only avoid potential loss of 38.35 MTA (approx.) of light Hydrocarbon to the atmosphere through fugitive sources but also able to keep healthy work environment in the plants.

To ensure work area quality and health of equipments, quarterly noise survey was conducted covering all the operating plants, control rooms and ambient surrounding the BGR. During 1<sup>st</sup> April, 2016 to 30<sup>th</sup> September, 2016, Noise Survey for two quarters of 2016 -17 has been completed and no abnormality was reported.

As a measure of Hazardous Waste Management, M/s Balmer Lawrie & Co. Limited has been awarded the contract of mechanized oily sludge processing. In order to implement confined space bioremediation study is being done in association with IOC R&D.

Further two more Rain Water Harvesting (Ground Water Recharging) schemes in BGR Township have been implemented during the period.

#### **APPENDIX -A5**

## Quarterly Fugitive emission Data 1st April 2016 to 30th September,2016

Annexure -2
The quarterly Fugitive emission reports for the period of 1st April 2016 to 30th September,2016.

#### Fugitive Emission Survey for the 1st Quarter of 2016-17

Environment Department is conducting quarterly "Fugitive Emission Survey" of potential sources of various process units under Leak Detection & Repair Program (LDAR) and as per revised Effluent & Emission standards. The locations for the survey were selected in consultation with the departments. The survey covered the following units and areas:

- (iii) CPP (iv) Gas Turbine Generator (GTG). (v) TSV of Products and Crude Pipe lines.

Leak definition: A leak is defined as the detection of VOC concentration more than the values (in PPM) specified below at the emission source using a hydrocarbon analyzer according to measurement Protocol (US EPA - 453/R-95-017, 1995 Protocol for equipment leak emission estimates may be referred):

SI. No	Component	General Hydrocarbon (PPM)
		w.e.f. January 01, 2009
1	Pump/Compressor	5000
2	Valves/Flanges	3000
3	Other components	3000

In addition, any component observed to be leaking by sight, sound or smell regardless of concentration (liquid dripping, visible vapor leak) or presence of bubbles using soap solution should be considered as leak.

In this quarter, 11551 probable leak points are surveyed and 84 leaky points detected, which is having HC potential loss 25.057 MT/Year

A summary of fugitive emission survey is tabulated below for perusal and necessary action at your end please:

- Summary of Fugitive Emission Survey
   Total points surveyed & Leak Points percentage
   Potential Emission Data


- Summary of Fugitive Emission Survey
   Total points surveyed & Leak Points percentage
   Potential Emission Data
   Status of Leak Points: Component-wise
   Units and Year-wise Total Points surveyed
   Details of unit-wise Leaks remained to be rectified
   Leaks and Leak remaining for Shutdown (Statistics)
   Unit-wise leaks remained as shutdown jobs
   Chronology of Measurement, ATR & Recheck
   Details of Leaks with potential emission Kg/Yr
   Potential Emission Data Liquid & Gas MT/Yr
   Unit wise details of leak points repetitive in nature for the year 2016-17

## AppendixA6

# REPORT ON STUDY OF PHYTODIVERSITY IN IOCL BONGAIGAON REFINERY CAMPUS

### STUDY CONDUCTED BY CHIRANG FOREST DIVISION, KAJALGAON

# SUBMITTED BY DIVISIONAL FOREST OFFICER CHIRANG FOREST DIVISION



## **SUBMITTED TO**

INDIAN OIL CORPORATION LIMITED
BONGAIGAON REFINERY, DHALIGAON, ASSAM

## APPENDIX-A7(a)

j FORM-4 [See rules 5 (6) and 22 (2)]

## FORM FOR FILLING ANNUAL RETURNS BY THE OCCUPIER OR OPERATOR OF FACILITY

[To be submitted by occupier / operator of disposal facility to State Pollution Control Board/ Pollution Control Committee by 30<sup>th</sup> June of every year for the preceding period April to March ]

For the period from April 2015 to March 2016

	For the period from April, 2015 to March, 2016						
1	Name and address of the generator/operator of facility:	n ' n'					
2.	Name of the authorized person and full address with telephone and fax number:	and full address Indian Oil Corporation Limited. Bongaigaon Refinery, lephone and fax Dhaligaon, Dist: - Chirang. Assam. PIN - 783385					
$\Box$		Type of hazardous waste	Physical form with description	Chemical form			
ı		(a) 4.1 Oily Sludge	Sludge (O&G, Water and Solids)	% O&G= 20-25%			
		(b) 4.2 Spent Catalyst	Solid	Contains:45.5% Ni, 6.88% MgO, 5.25% SiO <sub>2</sub>			
ı	Description of	(c) 4.3 Slop Oil	Liquid (Mainly Oil)	Oil = 5 - 95%			
3.	hazardous waste:	(d) 5.1 Used/Spent Oil	Liquid (Mainly Oil)	95% Mineral Oil			
	The state of the s	(e) 33.3 Discarded containers / barrels / liners used for hazardous wastes / chemicals	Solid (Metallic and / or Plastic)	MS, PVC etc.			
			Type of hazardous waste	Quantity (in Tonnes/KL)			
4.	Quantity of hazardous wa	astes (in MTA/KL):	a) 4.1 Oily Sludge	Opening Stock (reassessed) = 1196 KL Generated = 2747 KL Processed = Nil KL Closing Stock = 3943 KL			
			(b) 4.2 Spent Catalyst	Opening Stock = 18.868 M³ (16.348 . Generated = 25.0 MT Disposed = 16.5 M³ (=14.01 MT) Closing Stock = 27.368 MT			

Page 1 of 4

## Annexure -A7(b)

Authorization from PCBA for Hazardous Waste (Management, Handling and Transboundary Movement Rules 2008)



#### APPENDIX-A8

#### Detail of Waste water treatment and disposal system.

#### **EFFLUENT TREATMENT FACILITIES AT BONGAIGAON REFINERY**

Bongaigaon Refinery has a separate Waste Water Treatment Plant (WWTP) for treating the wastewater generated from the Refinery and the Petrochemical sections separately. The treated water from the wastewater treatment plant is further taken to a Tertiary Treatment Plant (TTP). The tertiary treated water is reused for cooling water & Fire water make-up of the complex. Surplus effluent is discharged to Eco-park.

The Waste Water Treatment Plants and TTP have the following facilities:

#### (A) Refinery Wastewater Treatment Plant:

(A) Hetinery Wastewater Treatment Plant: The refinery wastewater includes phenol, sulphide, oil and grease, etc. Oil may appear in waste water as free oil, emulsified oil and as a coating on suspended matter. The sanitary sewage coming from plant / Bongaigaon Refinery Township and canteen effluent, is also treated along with the effluent from the refinery WWTP.

The Refinery waste water treatment plant has the following facilities:

#### (a) Primary (Physical) Treatment System

- Surge Ponds.

- i. Tilled Plate Interceptors (TPI): For separation of free floating oil from effluent.

  iii. Dissolved Air Floatation Units (DAF), two no.: For removal of free & emulsified oil.

  iv. pH Adjustment Section: To maintain pH within required level.

  v. Chemical (Polyelectrolyte & Alum) Dosing Section: For coagulation and flocculation to reduce TSS

#### (b) Secondary (Bio) Treatment Facilities:

- (i) Trickling filter: For reduction of BOD load.
- (ii) Aeration Tanks (two no.): For further reduction of BOD.
  (iii) Clarifiers (two no.): For settling and separation of Bio-sludge.
- Guard Ponds (four no.): Storing of treated effluent for final quality tests prior to sending to the tertiary treatment facilities.

#### Brief Description

Oily waste streams from process units, laboratory, process / off-site pumping stations, loading areas, pipe trench drainage, etc. are collected in the main receiving sump and taken to the TPI. After free oil removal the in TPI effluent is collected in surge pond-1/2. After surge pond, the total flow is taken to Dissolve Air Floatation (DAF) section. Before effluent entering to the DAF, pH of the effluent is adjusted by sulphuric acid to about 7.5 to 8.0. The DAF separator removes most of the remaining oil from inlet effluent.

After primary treatment the effluent divided in two streams.

One stream goes to the trickling filter along with screened, de-gritted, domestic sewage (from the canteen / toilets etc.). The effluent from the trickling filter is taken to the transfer sump from where a part of it is re-circulated back to the trickling filter and the remaining part is sent to the Aeration tank -1. Nutrients mainly nitrogen and phosphorous in the form of urea and DAP are added to feed chamber of bio-filter as nutrient for the proper bio-oxidation of the organic matter.

#### **Quarterly Noise Survey Data**

#### HSE (ENVIRONMENT) DEPARTMENT

ENV/Noise Survey/16-17/02

Date: 08/10/2016

#### Subject: Noise Survey for the 2nd Quarter of 2016-17

HSE (Environment) Department is conducting a quarterly noise survey in various locations and units (CPP, Refinery-182, WMTP, TTP, Pump Houses, CRU-MSO, LPG, DHDT & HGU, CPP & GTG and Ambient Noise etc.). The locations for the survey were selected in consultation with concerned departments.

A set of complete/relevant report(s) of the survey carried out for the 2<sup>nd</sup> **Quarter of 2016-17** is enclosed for your perusal and necessary action. It is observed that the threshold limit value of noise level in the areas where plant personnel are exposed continuously for 8 hours not exceeded 90 dB(A).

The limits for exposure to noise (as laid down in the Factories Act) are given below:

SI. No.	Time (Hrs.)	Continuous noise dB (A)
1	8	90
2	4	95
3	2	100
4	1	105

Notes: Exposure is prohibited in areas where noise level exceeds 115 dB (A).

It is recommended to provide display boards indicating high noise area (i.e. the area having noise level of 90 dB and above) and also to ensure use of proper PPE(Ear muff, Ear plug etc.) while working in high noise zone.

Regards

Page 1 of 22

ENV/Noise Survey/16-17/01

Date: 29/06/2016

	Noise Survey 1st Quarter: 2016-17							
Noise Survey 1st Qtr: 2016-17 (April 2016 to June 2016)								
Units	>90 - 95	>95 - 100	>100 - 105	>105	Total			
CDU-1	4	4	0	0	8			
DCU-1	6	2	0	0	8			
CDU-2	2	2	0	0	4			
DCU-2	3	3	0	0	6			
LPG	2	0	0	0	2			
Utility	1	0	0	0	1			
PH#1	2	0	0	0	2			
WWTP & TTP	1	0	0	0	1			
OM&S	2	0	0	0	2			
СРР	7	1	0	0	8			
CRU+MSQ	17	6	0	0	23			
DHDT	12	2	0	0	14			
HGU	8	3	0	0	11			
GTG	5	0	2	1	8			
Quality Control Laboratory	2	0	0	0	2			
Total	74	23	2	1	100			

Summary of High Noise Points:(High Noise is meant here as 90 dB(A) or more)

## **ANNEXURE-A10**

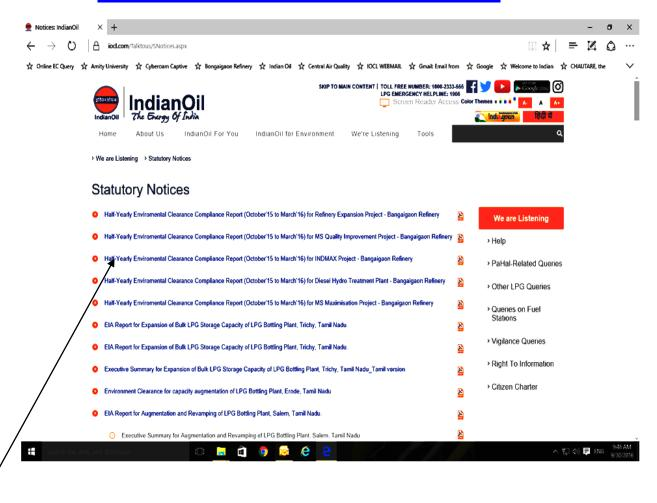
## **Rain Water Harvesting Data**

	Status of Rainwater Harvesting						
SI. No	Location	Rooftop Area In M <sup>2</sup>	Volume of Rainwater harvesting potential (CUM)	Year of implementation			
	Implen	nented					
1	Rainwater Harvesting at Manjeera Guest House	677	1733	2008-09			
2	Rainwater Harvesting at Deoshri Guest House	581	1487	2008-09			
3	Mandir Complex	833	2132	2011-13			
4	MANAS GUEST HOUSE	639	1636	2011-13			
5	BRPL VIDYALAYA	1361	3484	2011-13			
6	DPS BLOCK-I	704	1802	2011-13			
7	DPS BLOCK-II	1810	4634	2011-13			
8	Artificial Recharge thru' TW # 3 Roof Top water from Canteen, Cycle/Scooter Shades, CISF bldg. etc.	3134	8023	2011-13			
9	Rainwater Harvesting from roof top area of Champa Club	1080	3100	2013-14			
10	Rainwater Harvesting from roof top area of Refinery Club Cum Community Centre	2833	8132	2013-14			
11	Rain Water Harvesting at CISF ADM Building	825	2368	2014-15			
12	Rain Water Harvesting at BGREU Office	275	789	2014-15			
13	CISF Barrack	1050	3013	2015-16			
14	BGR Community Hall	650	1865	2015-16			
15 16	Gallery of Football Stadium (BGR Township)  Gallery of Volleyball Stadium (BGR Township)	988	2529	2016-17			
_	Total	17440	46727				

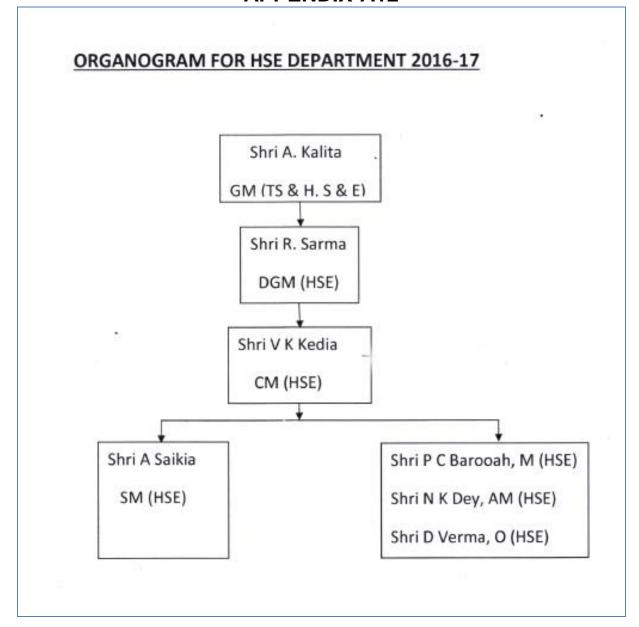
## **ANNEXURE-A11**

#### Screen Shot of IOCL Website upload of report

## Link: <a href="https://iocl.com/Talktous/SNotices.aspx">https://iocl.com/Talktous/SNotices.aspx</a>

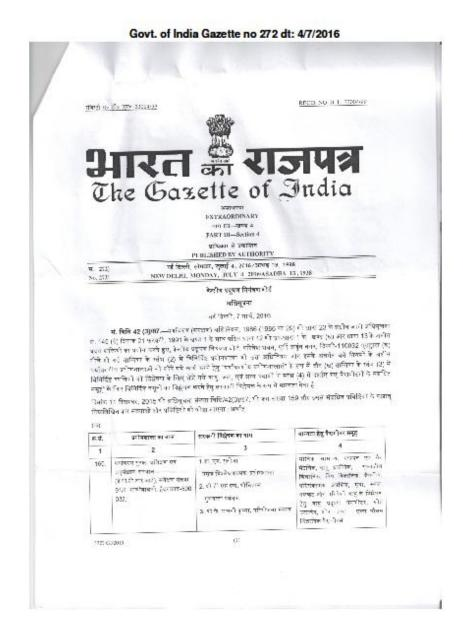


## **APPENDIX-A12**

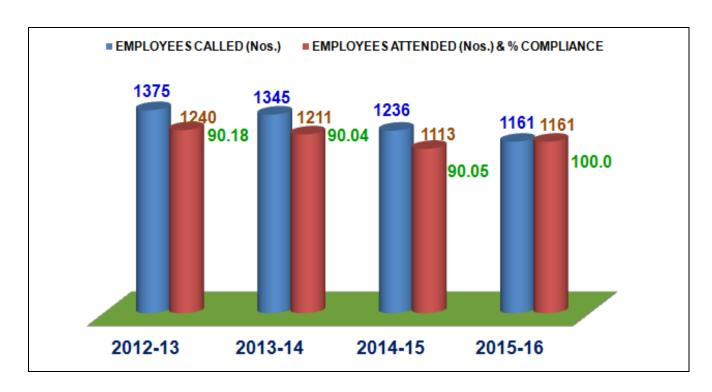


#### **ANNEXURE-A13**

Gazette Notification of BGR Quality Control laboratory (QC Lab) approval under Environment (Protection) Act 1986.



## Appendix-A14 Employees Occupational Heath Check up Status



#### Appendix-A15

